#### THE MODEL OF OCCUPATIONAL SELF EFFICACY: A MODEL FOR THE REINTEGRATION OF PERSONS WITH BRAIN INJURIES TO THEIR WORKER ROLES



Prof. M. S. Soeker



UNIVERSITY of the WESTERN CAPE



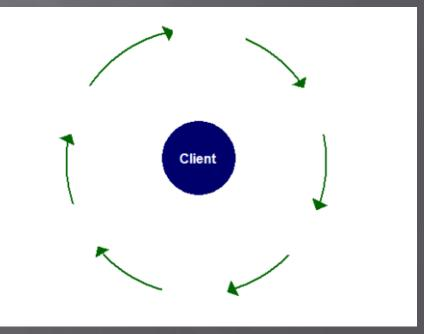


#### Nature of the condition

- The overall incidence of TBI in developed countries is 200 per 100 000 persons annually (National Health Laboratory Services, 2013) and about 89 000 new cases of TBI are reported in South Africa annually (Kwazulu Natal department of Health, 2013)
- Research statistics in the USA states- 61% return to work rateindividuals with brain-injuries (Fraser, Machamer, Temkin, Dikmen & Doctor, 2006)
- However research also indicates a 40% return to work rate (Stergiou & Dawson, 2012; Cuthbert et al., 2015)

#### Need for a new approach

Research revealed a lack of studies that address the personal experience of brain injured individuals when adapting to their worker role Quality of intervention programmes tend to be ineffective when the health professional does not take the BII's self identified needs into consideration, hence client centeredness (Darragh, Sample & Krieger, 2001)



# Aim- Phase One

To implement and operationalise the Model of Occupational Self Efficacy by exploring and describing the experiences of 10 individuals with mild to moderate brain injury and 5 Occupational Therapists regarding the use of the model (over 1 year).

# Aim- Phase Two

To evaluate the effectiveness of the Model of Occupational Self Efficacy by determining whether cognition and the RTW rate of 10 individuals with a mild – moderate brain injury improves after participating in the model.

# Methodology

- Phase One and Phase Two
  - Mixed methods
  - Phase One: Qualitative component
  - Data collection: Semi structured interviews
  - Phase Two: Quantitative component (Pre- post non experimental research design)
  - Data collection: Use of the Montreal Cognitive Assessment Questionnaire

# Selection of participants

#### Simple random sampling

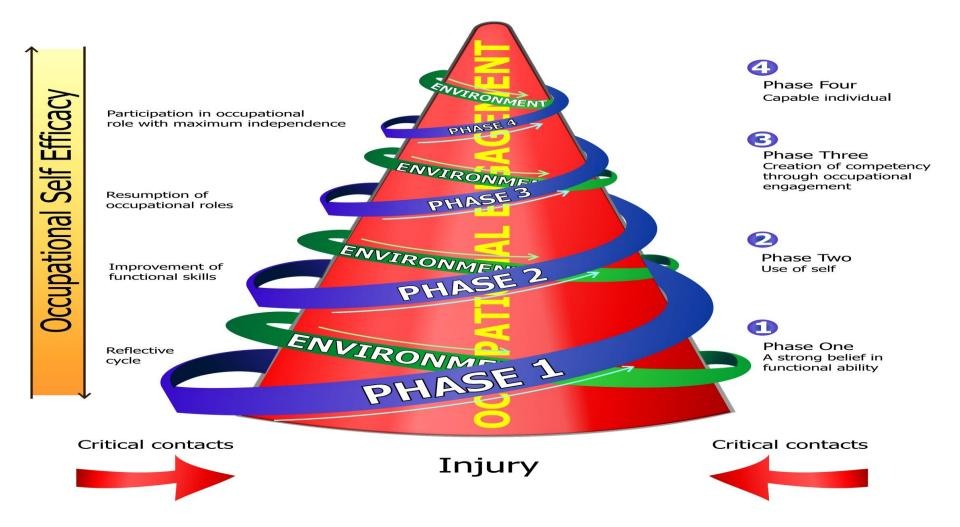
- Statistical records of Tertiary Hospitals, Community Health Centres, Non Governmental Organizations (support groups for individuals with brain injury)
- Nine males
- One female

#### Inclusion and exclusion criteria

- Mild to moderate brain injury
- No psychiatric condition (DSM IV)

#### **OCCUPATIONAL SELF EFFICACY**

#### AN OCCUPATIONAL THERAPY PRACTICE MODEL FOR THE RETURN OF THE BRAIN INJURED INDIVIDUAL TO WORK



#### **Stage two: Intervention**

Memory	Thinking skills	Problem solving
Methods to improve memory – chunking/ groups - Images - Chaining	Critical thinking – using logic and reasoning to answer problems Traffic signs with the rules of the road	Situational skits Agony aunt letters
<mark>Kims game</mark> Remembering rounds (group)	Creative thinking-	Individual – crosswords, puzzles , board games, card games
Remembering instructions using images	Allowing the client to find ways to solve their own problems at work	Luminosity (online cognitive therapy)
Recalling faces to names Instruction retention	Group activities – telling the group the problem, getting feedback from peers	Printable worksheets that can be incorporated into the workplace

# Individuals with TBI demographics

Name	Gender	Education	Work experience	Diagnosis	Rehabilitation	Employed
W	Male	Grade 12	Fast Food	Moderate Brain Injury	PT	Machine Operator (Soft Drink Company)- 6 months
J	Female	Grade 09	No work experience	Moderate Brain Injury	OT and PT	General Assistant (Fast Food Restaurant)- 20 months
Н	Male	Grade 10	Assistant Plumber	Moderate Brain Injury	PT	General Assistant (Fast Food Restaurant)- 20 months
x	Male	Grade 12	Water and Sanitation inspector	Moderate Brain Injury	OT and PT	General Assistant (Fast Food Restaurant)- 20 months
Н	Male	Grade 06	Cleaner	Moderate Brain Injury	PT and OT	General Assistant (Fast Food Restaurant)- 20 months
N	Male	Grade 10	Packer	Moderate Brain Injury	PT	General Assistant (Fast Food Restaurant)- 08 months
Р	Male	Grade 10	Security Guard	Moderate Brain Injury	PT	General Assistant (Fast Food Restaurant)- 20 months
М	Male	Grade 12	Insurance Broker	Moderate Brain Injury	РТ	Packer (Soft Drink Company)- 06 months
S	Male	Grade 12	Driver Assistant	Moderate Brain Injury	PT and OT	General Assistant (Fast Food Restaurant)- 20 months
S	Male	Grade 06	Packer	Moderate Brain Injury	PT	General Assistant (Fast Food Restaurant)- 20 months

# Phase One (Findings): Barriers (Individuals with TBI)

- Theme One: Effective participation in the model is affected by financial assistance
  - "I owe people in street, because I don't have money"
  - Money needed to attend work not enough
  - Salary earned during the job is not enough to survive
  - Entrepreneurship is not financially viable

## Findings: Enablers (Individuals with TBI)

Theme Two: A sense of normality

"I don't like to maybe to work with people like me, disabled people. I want to, maybe I would like to work with normal people"

- Engagement in real work facilitates growth
- Engagement in educational activity
- A sense of responsibility

Results: interviews with occupational therapists

- Barriers: Challenges related to the use of the model
  - Poor insight into the condition
  - Inadequate number of treatment sessions
  - Lack of co operation from employers
- Enablers: The model as an enabler of work skills
  - Reflection stage aided recovery
  - Graded aspect of intervention
  - Real life social intervention

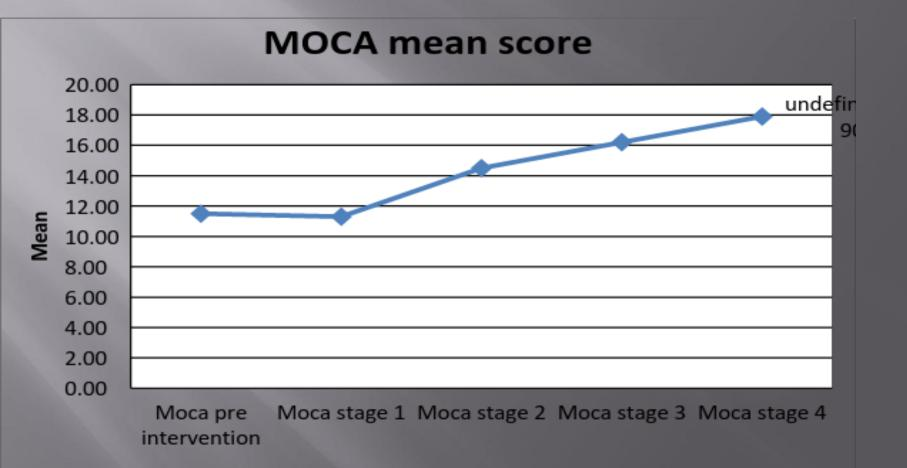
### Phase two: Results

- Participant's scores related to memory and attention improved after participating in the vocational rehabilitation programme
- Participant's scores related to language and abstract thinking improved after participating in the vocational rehabilitation programme
- Participant's scores related to delayed recall and orientation improved after participating in the vocational rehabilitation programme

### Results of a repeated measure Anova

A significant effect of the intervention on cognitive functioning was found, F(4, 6) =**15.95**, p = 0.002. (Wilks Lambda test) Comparison of results: Stage 1 to Stage 2-Stage 4 revealed, F(4, 6) = 15.95, p = 0.001Comparing the Mean scores of the Pre intervention with scores from Stage 1 to Stage 4 indicated a gradual improvement in mean scores

# Results of the repeated measure ANOVA on completed cases



#### Conclusion and Recommendations

The findings of the study identified that despite the *barriers* relating to operationalization the Model of Occupational Self Efficacy, the results of the study indicates that Model has the *potential to enhance* the work skills, particularly the cognitive functioning of individuals who sustained a TBI.

The findings indicate that in order to be therapeutic, the treating health professional needs to utilise a holistic work integrative approach in returning individuals who sustained a TBI to work



#### National Research Fund

University of the Western Cape

#### References

- Ben-Yishay, Y., Silver, S.M., Piatsetsky, E. & Rattok, J. (1987). Relationship between employability and vocational outcome after holistic cognitive rehabilitation. *Journal of head trauma rehabilitation*, 2: 35-48.
- Blundon G & Smits, E. (2000) Cognitive rehabilitation: A pilot survey of the therapeutic modalities used by Canadian occupational therapists with survivors of traumatic brain injury. *Canadian journal of occupational therapy*, 67(3), 184-196.
- Cuthbert J.P, Harrison- Felix, C., Corrigan, J.D., Bell, J.M., Haarbauer- Krupa, J.K. & Cate-Miller, A. (2015) Unemployment in the United States After Traumatic Brain Injury for Working-Age Individuals: Prevalence and Associated Factors 2 Years Post injury. Journal of Head Trauma Rehabiliattion, 30(3): 160-174.
- Darragh, A.R., Sample, P.L. & Krieger, S.R. (2001). Tears in my eyes: Cause somebody finally understood: Client perceptions of practitioners following brain injury. *American journal of occupational therapy*, 55 (2), 191-199.
- Fraser, R., Machamer, J., Temkin, N., Dikmen, S. & Doctor, J. (2006). Return to work in traumatic brain injury (TBI): A perspective on capacity for job complexity. Journal of Vocational Rehabilitation, 25, 141-148.
- Gollaher K, High W, Sherer M, et al. (1998) Prediction of employment outcome one to three years following traumatic brain injury. *Brain injury*, 12, 255-63.
- Gutman, S.A. (2001). Traumatic brain injury. In L.W. Pedretti & M.B. Early (Eds.). Occupational therapy: Practice skills for physical dysfunction (5<sup>th</sup> edition). St. Louis: Mosby.
- Hoogerdijk, B., Runge, U & Haugboelle, J. (2011). The adaptation process after traumatic brain injury: an individual and ongoing occupational struggle to gain a new identity. Scandinavian Journal of Occupational Therapy. 18: 122-132
- Humphreys, L., Wood, R.L. & Mecey, S. (2013) The costs of traumatic brain injury: A literature review. Clnicoeconomics Outcomes research, 5, 281- 287.

# References

- National Health Laboratory Services, 2013
- Koch, R. (2014) Quantum yearbook. Johannesburg, Van Zyl, Rudd & Associates.
- (Kwazulu Natal department of Health, 2013)
- Lee S.S., Powell N.J & Esdaile S.A. (2001) Functional model of cognitive rehabilitation in occupational therapy. *Canadian journal of occupational therapy*, 68(1), 41-50.
- Stergiou, M. & Dawson, D. (2012). Inter-Professional Clinical practice Guideline for Vocational evaluation Following Traumatic Brain Injury: A Systematic and Evidence-Based Approach. Journal of Occupational Rehabilitation, 22, 166-181.
- Sarajuuri JM, Kaipio ML, Koskinen SK, Niemelä MR, Servo AR, Vilkki JS (2005) Outcome of a comprehensive neurorehabilitation programme for patients with traumatic brain injury. *Archives of physical medicine and rehabilitation*, 86, 2296-302.
- Stake R. (1995) The Art of Case Study Research. Thousand Oaks, California: SAGE Publications Inc.
- Yin RK (2009) Case Study Research: Design and Methods. 3rd edition. Thousand Oaks California: SAGE Publications Inc.
- Zhang, L., Abreu, B.C., Massel, B., Scheibel, R.S., Christiansen, C.H., Huddleston, N. & Ottenbacher, K.J. (2001). Virtual reality in the assessment of selected cognitive function after brain injury. *American journal of physical medicine*, 80: 597-604.

# THANK YOU !

#### 

#### 

#### ??????????